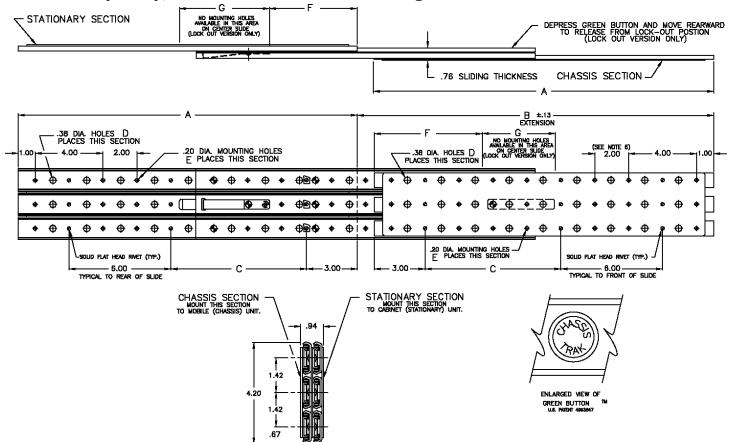
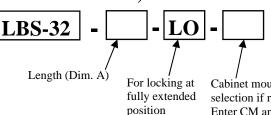
LBS-32



Extra Heavy Duty, Full Extension Ball Bearing Slide



TO ORDER, SPECIFY



(If desired)

Cabinet mounting selection if required. Enter CM and # of appropriate bracket. See page 48 for details on brackets available

Phone: 317-897-7000

RIGHT END VIEW

Catalog Number	A	В	С	D	E	F	G	Load Capacity
LBS-32-10	10.00	11.00	4.00	12	9	1.50	5.00	930 LBS.
LBS-32-12	12.00	13.00	6.00	15	12	1.50	5.00	925 LBS.
LBS-32-14	14.00	15.00	8.00	18	15	1.50	7.00	910 LBS.
LBS-32-16	16.00	17.00	4.00	21	15	3.50	5.00	885 LBS.
LBS-32-18	18.00	19.00	6.00	24	18	3.50	7.00	850 LBS.
LBS-32-20	20.00	21.00	8.00	27	21	5.50	5.00	820 LBS.
LBS-32-22	22.00	23.00	4.00	30	21	5.50	7.00	780 LBS.
LBS-32-24	24.00	25.00	6.00	33	24	7.50	5.00	730 LBS.
LBS-32-26	26.00	27.00	8.00	36	27	7.50	7.00	670 LBS.
LBS-32-28	28.00	29.00	4.00	39	27	9.50	5.00	600 LBS.
LBS-32-30	30.00	31.00	6.00	42	30	9.50	7.00	510 LBS.

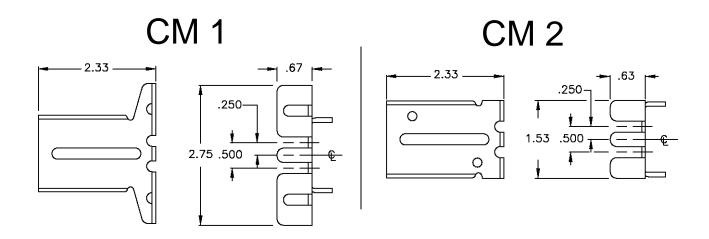
Notes

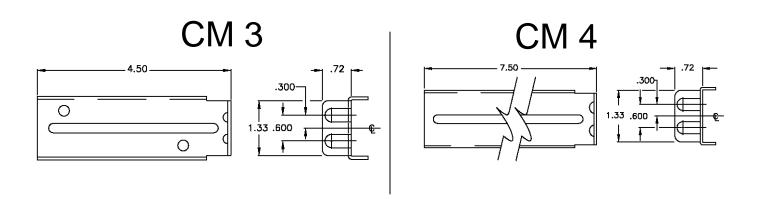
- LBS-32 consists of one set of two non-handed slides.
 Optional lock-out feature is available.
- 2. All slides are supplied with special (.094" max. head height) #8-32x3/8 Phillips pan head screws and self-locking nuts for mounting one set of slides. Use only these special screws when mounting through slide member to prevent internal damage to ball retainer. If mounting to cabinet rails, see cabinet mounting section for ball bearing slides.
- 3. LBS-32 does not disconnect.
- Slide members are made from 14 gauge (.074) work hardened cold rolled steel.
- 5. Finish: clear zinc commercial plating.
- Typical mounting hole dimension except where replaced with solid flat head rivets.
- 7. Holes other than those shown may be in part at manufacture's option.
- 8. Load capacity is based on one set of slides at full extension with load (center of gravity) centered between the slides and at midpoint of the slide (chassis section). Load capacities have a 100% (static load) safety factor at full extension. The slides will support more than the stated capacities but are not designed to be operated at capacities greater than those stated.
- 9. Grease applied to ball bearing slides has a temperature range of $-45^{\circ}F$ to $+350^{\circ}F$.
- 10. Odd length slides available, contact factory for more information.
- 11. Other non-standard options which are available include: special marking, special extensions, special finishes, lock-in and complete design changes per customer request. Contact factory as these options will require a special reference number to assure receipt of specified options.

Ball Bearing Slide Mounting Brackets



Matrix For Ball Bearing Slides & Appropriate Cabinet Mounting Brackets with Maximum Extension												
	CM1/Ext.	CM2/Ext.	CM3/Ext.	CM4/Ext.	CM5/Ext.	CM6/Ext.	CM7/Ext.	CM8/Ext.	CM9/Ext.	CM11/Ext.	CM12/Ext.	CM14/Ext.
LBS-11	●/1.00	●/1.00	•/3.16	●/6.16	●/1.00	•/2.40						●/6.16
LBS-12	●/1.00	●/1.00	•/3.16	●/6.16	●/1.00	●/2.40						●/6.16
LBS-O	●/1.00	●/1.00	•/3.16	●/6.16	●/1.00	●/2.40						●/6.16
LBS-21									●/1.45			
LBS-22									●/1.45			
LBS-32											•/1.45	
CLB-203	•/1.36	•/1.36	•/3.53	•/6.53	•/1.36	●/2.77						●/6.16
CLB-223										•/1.19		
CLB-305							●/1.77	●/1.77				
CLB-307	•/1.36	•/1.36	•/3.53	•/6.53	•/1.36	●/2.77						●/6.16
CLB-315	●/1.00	●/1.00	•/3.16	●/6.16	●/1.00	●/2.40						●/6.16

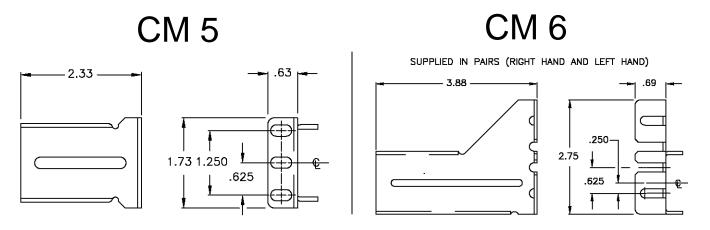


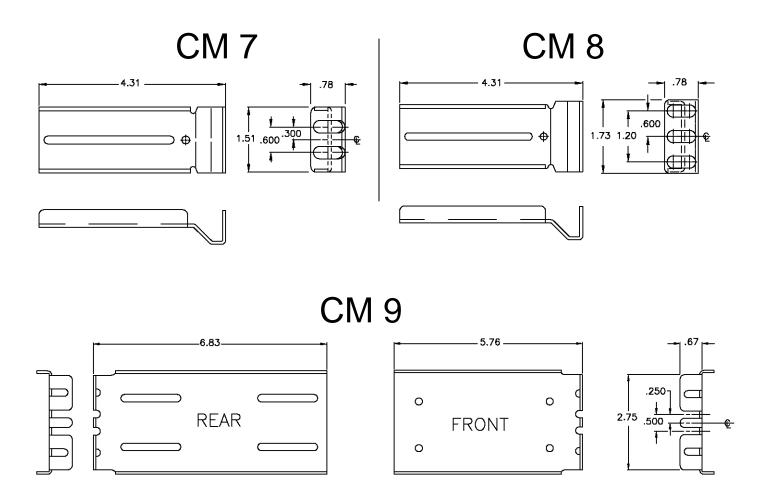


Phone: 317-897-7000

Ball Bearing Slide Mounting Brackets



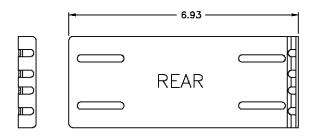


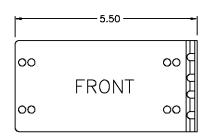


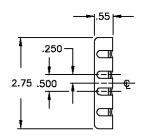
Ball Bearing Slide Mounting Brackets



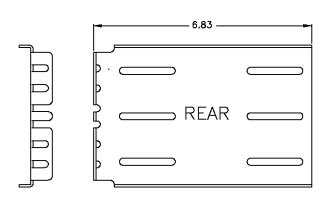
CM 11

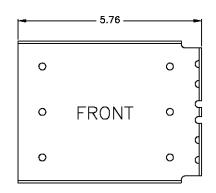


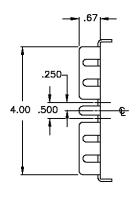




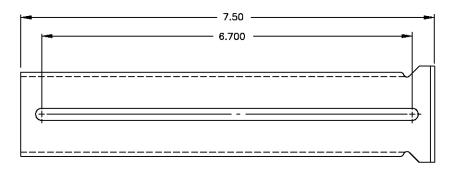
CM 12

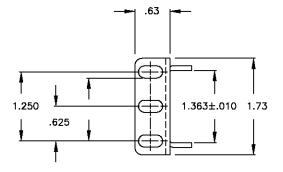






CM 14





• A CM14 bracket kit consists of two CM5 brackets for the front of the slide and two CM14 brackets for adjustable mounting at the rear of the slide.